

HOW TO PAY YOUR TUITION / LOA FEE / CoM PAYMENT / DROPPING FEE VIA LINKBIZ

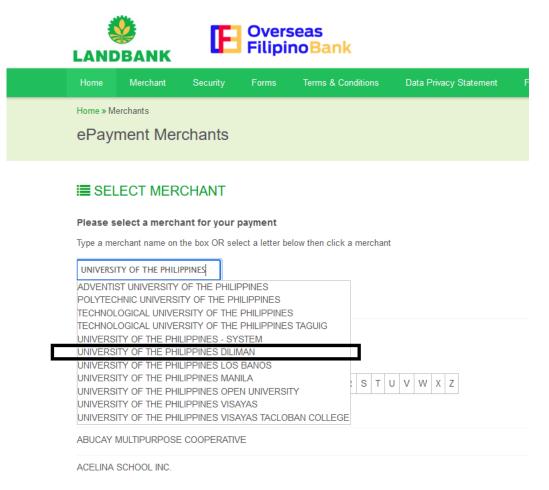
STEP 1: Open your internet browser and go to https://epaymentportal.landbank.com



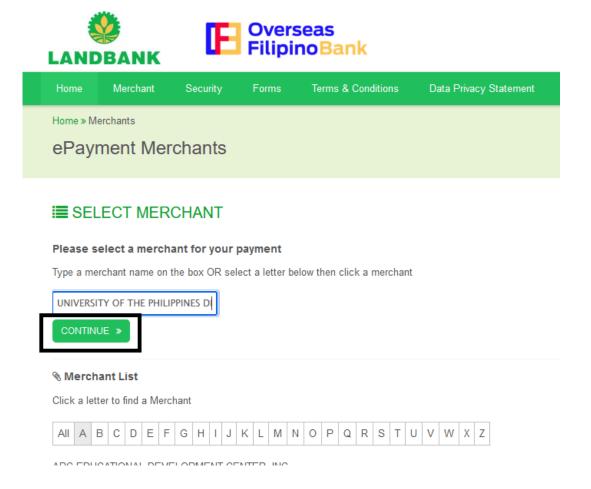
STEP 2: Click on "PAY NOW".



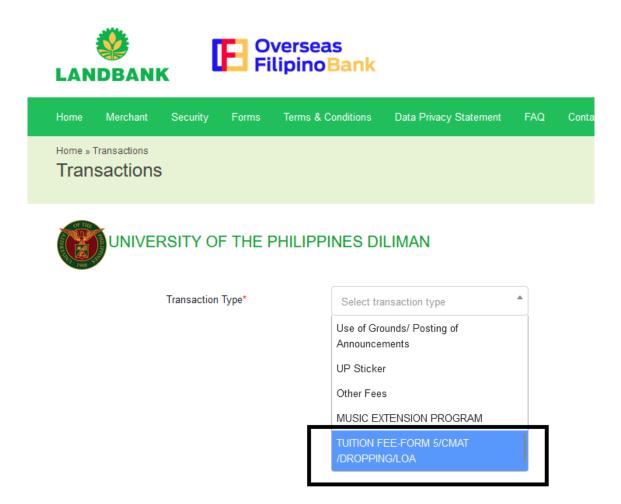
STEP 3: In the MERCHANT text box, type "University of the Philippines" and select "University of the Philippines DILIMAN.



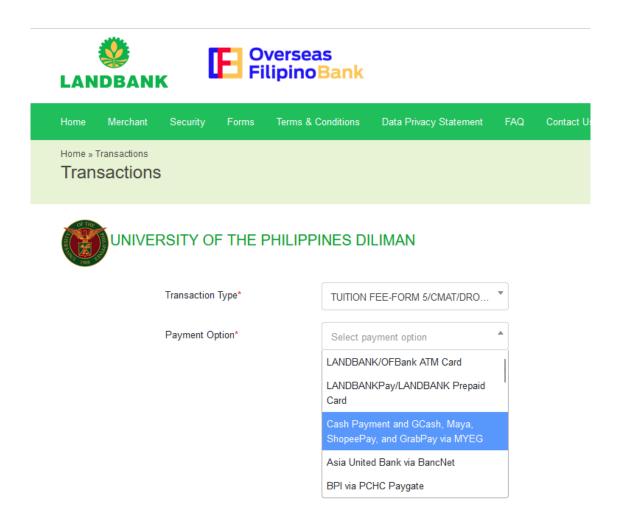
STEP 4: Click on the "CONTINUE>>" button.



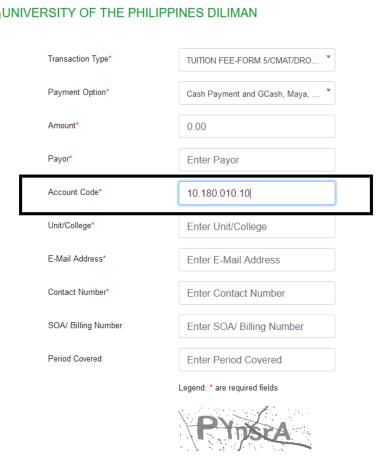
STEP 5: In the Transaction Type, choose "TUITION FEE-FORM 5/CMAT/DROPPING/LOA.



STEP 6: Choose your Payment Option.



STEP 7: Fill-out the form. IMPORTANT: In the Account Code, type 10.180.010.10



STEP 8: In the "Payor" and in the "SOA/Billing Number" fields, get these information from the Payor and Reference No indicated in the Payment Slip generated from CRS.



	Transaction Type*	TUITION FEE-FORM 5/CMAT/DRO ▼
	Payment Option*	Cash Payment and GCash, Maya,
	Amount*	40
	Payor*	Juan Dela Cruz
	Account Code*	10.180.010.10
	Unit/College*	SAMPLE COLLEGE
	E-Mail Address*	example@up.edu.ph
	Contact Number*	09088664939
	SOA/ Billing Number	Enter SOA/ Billing Number
_	Period Covered	Enter Period Covered
		Legend: * are required fields

SAMPLE OF PAYMENT SLIP generated in the "Settlement of Outstanding Transactions" module in your CRS account.

	UNIVERSITY OF THE PHILIPPINES PAYMENT SLIP	
Payor:		Reference No: 23000078
Student No.		
Transaction Type	Details	Amount
Student No: Transaction Type 1st Sem 22-23	Details 6.0u	
Transaction Type		Amount 13,493.50

STEP 9: In the Period Covered, copy the period indicated in your generated Payment Slip and click on the "Continue>>" button.

